















Taiwan Institute for Governance and Communication Research (TIGCR), 2018: Political Polarization Survey (TIGCR-PPS 2018)

vGB2. Point 0 represents not threatening to the normal development of the country, and point 10 represents very threatening to the normal development of the country. From point 0-10, how many points will you grade Democratic Progressive Party?

Sample citation of the data source

- Data analyzed in this article [paper, book, chapter, report] were from Taiwan Institute for Governance and Communication Research (TIGCR), 2018: Political Polarization Survey (TIGCR-PPS 2018). The principal investigators of multi-year project TIGCR are Professor Chi Huang (National Chengchi University) and Professor Chingching Chang (National Chengchi University). TIGCR-PPS 2018 is the first year Face-to-Face interview survey data of the TIGCR citizen's panel survey on "Political attitude, Policy-making and Governance Communication in Taiwan". The principal investigators are Professor Chi Huang and Professor Chingching Chang. More information is on TIGCR website (<http://tigcr.nccu.edu.tw/>). The author(s) appreciate the assistance in providing data by the institute and individual(s) aforementioned. The author(s) are alone responsible for views expressed herein. DOI : 10.6923/TW-TIGCR-PPS2018

(For more archives: <https://tigcr.nccu.edu.tw/en/survey-search>)

No.	Value Label	Frequency	Percent	
0		85	3.42%	
1		33	1.33%	
2		68	2.74%	
3		114	4.59%	
4		108	4.35%	
5		743	29.91%	
6		234	9.42%	
7		245	9.86%	
8		239	9.62%	
9		120	4.83%	
10		189	7.61%	
94	It's hard to say	25	1.01%	
97	Don't know	256	10.31%	
98	Refuse to answer	25	1.01%	
		2484	100%	